

Citation: Güngör O, Güngör T, Uskudarli S (2020) EXSEQREG: Explaining sequence-based NLP tasks with regions with a case study using morphological features for named entity recognition. PLoS ONE 15(12): e0244179. https://doi.org/10.1371/journal. pone.0244179

Editor: Diego Raphael Amancio, University of Sao Paulo, BRAZIL

Received: September 18, 2019

Accepted: December 6, 2020

Published: December 30, 2020

Peer Review History: PLOS recognizes the benefits of transparency in the peer review process; therefore, we enable the publication of all of the content of peer review and author responses alongside final, published articles. The editorial history of this article is available here: https://doi.org/10.1371/journal.pone.0244179

Copyright: © 2020 Güngör et al. This is an open access article distributed under the terms of the Creative Commons Attribution License, which permits unrestricted use, distribution, and reproduction in any medium, provided the original author and source are credited.

Data Availability Statement: The following data were used for training the models employed during the use case and the subsequent evaluation of the method. The joint Turkish NER and MD dataset RESEARCH ARTICLE

EXSEQREG: Explaining sequence-based NLP tasks with regions with a case study using morphological features for named entity recognition

Onur Güngör 6*, Tunga Güngör, Suzan Uskudarli

Computer Engineering Department, Boğaziçi University, Istanbul, Turkey

* onurgu@boun.edu.tr

Abstract

The state-of-the-art systems for most natural language engineering tasks employ machine learning methods. Despite the improved performances of these systems, there is a lack of established methods for assessing the quality of their predictions. This work introduces a method for explaining the predictions of any sequence-based natural language processing (NLP) task implemented with any model, neural or non-neural. Our method named EXSEQ-REG introduces the concept of region that links the prediction and features that are potentially important for the model. A region is a list of positions in the input sentence associated with a single prediction. Many NLP tasks are compatible with the proposed explanation method as regions can be formed according to the nature of the task. The method models the prediction probability differences that are induced by careful removal of features used by the model. The output of the method is a list of importance values. Each value signifies the impact of the corresponding feature on the prediction. The proposed method is demonstrated with a neural network based named entity recognition (NER) tagger using Turkish and Finnish datasets. A qualitative analysis of the explanations is presented. The results are validated with a procedure based on the mutual information score of each feature. We show that this method produces reasonable explanations and may be used for i) assessing the degree of the contribution of features regarding a specific prediction of the model, ii) exploring the features that played a significant role for a trained model when analyzed across the corpus.

Introduction

In recent years, machine learning methods have been successful in achieving the state-of-theart results in many natural language processing tasks (NLP), mainly due to the introduction of neural models. As such, numerous novel architectures have been proposed for virtually every task. Although the ability to account for biases or explain the predictions is just as important as the accuracy, clear and satisfying explanations for the success are often not addressed. used in this study is available at the following repository: https://github.com/onurgu/joint-nerand-md-tagger/tree/xnlp/dataset. The joint Finnish NER and MD dataset is available at the following repository: https://github.com/onurgu/joint-nerand-md-tagger/tree/xnlp/dataset.

Funding: This research was partially supported by Bogazici University Research Fund (BAP) to TG and SU (Grant 13083). Sahibinden.com provided financial support in the form of a contract-based salary for OG. The specific roles of this author are articulated in the 'author contributions' section. The funders had no role in study design, data collection and analysis, decision to publish, or preparation of the manuscript. No additional external funding was received for this study.

Competing interests: The authors have read the journal's policy and the authors of this manuscript have the following competing interests: OG is a paid employee of Sahibinden.com. The numerical calculations reported in this paper were partially performed at TUBITAK ULAKBIM, High Performance and Grid Computing Center (TRUBA resources). There are no patents, products in development or marketed products associated with this research to declare. This does not alter our adherence to PLOS ONE policies on sharing data and materials.

Various approaches to provide explanations for machine learning predictions have been proposed [1–5]. One of the promising approaches to explain the outcome of a machine learning model is Local Interpretable Model-Agnostic Explanations (LIME) [6], which attempts to explain a model's prediction based on the model's features. The given input sample is perturbed by randomly removing some features. Consequently, the model's prediction function is employed to obtain probabilities corresponding to the perturbed versions of the input sample. LIME is based on the idea that the prediction probabilities of these perturbed samples can be modeled by a linear model of features. The solution of this linear model gives a vector of real values corresponding to the importance of each feature. Such vectors are considered to be valuable in assessing the quality of a model since they render the insignificant features evident, which are often the culprits in biased decisions.

In this work, we propose an extended version of LIME to handle any sequence-based NLP task in which a procedure for transforming the task into a multi-class classification problem can be constructed. This method utilizes *regions* which refer to the segments of the inputs that are directly related to the predictions, e.g. the tokens that cover a named entity in named entity recognition. The transformation procedure requires the probability of each prediction associated with a given region. Some models yield these probabilities as a part of their output. In other cases, access to the internals of the model are required to compute these probabilities. For example, for the sentiment classification task, typically a vector of class potentials is used to predict the sentiment of a sentence. This vector is employed to calculate the probability of each sentiment for the given sentence. For tasks with more complex labels, further computation may be required to calculate the probability of each prediction. For example, the probability of the entity tag for named entity recognition task is computed with the probabilities of the token-level tags. In the extension we propose for LIME, perturbations are performed by removing each feature of a region independently as opposed to selecting several features randomly. The prediction probabilities of each label in these perturbed samples are calculated using the transformation procedure specific to the task as detailed in the Perturbation and Calculating probabilities sections.

The main aim of the proposed method is to provide a vector whose values indicate the strength and the direction of the impact of each feature. The first step is to observe the probability differences caused by the removal of each feature due to the perturbations. A linear regression model is used to relate these differences with the removed features. The solution of this linear model gives a list of weights corresponding to each feature which can be regarded as the impact of each feature on the current prediction, which we consider to be an explanation.

We demonstrate the method on named entity recognition (NER) task by using a NER tagger trained on Turkish and Finnish both of which are morphologically rich languages [7, 8]. The tagger requires all the morphological analyses of each token in the sentence to be provided to the model. Fig 1 shows a sentence in Turkish with the potential morphological analyses for the named entity "Ali Sami Yen Stadyumu'nda" (means 'at the Ali Sami Yen Stadium' in English) that covers the tokens from 2nd to 5th position. The model predicts the correct morphological analyses, which it utilizes to recognize the named entities.

In the Analysis section, we provide quantitative and qualitative evaluations of the results of the explanation method. The quantitative evaluation compares the most influential morphological features in predictions with those whose mutual information scores are the highest with respect to entity tags. The qualitative assessment involves an analysis of the morphological tags relevant to several named entity tags for Turkish and Finnish.

Our contributions can be summarized as:

Henüz	Ali	Sami	Yen	Stadyumu'nda	oynamamıştı.		
1	2	3	4	5	6		
		l	OCATI	ON			
	2 ali+	-Noun+Pro	p+A3sg+	Pnon+Nom			
		3 sami-	⊦Noun+P	rop+A3sg+Pnon+Nom	1		
4 ye+Verb^DB+Verb+Pass+Pos+Imp+A2sg yen+Noun+Prop+A3sg+Pnon+Nom yen+Noun+A3sg+Pnon+Nom yen+Verb+Pos+Imp+A2sg							
					Prop+A3sg+P3sg+Loc Prop+A3sg+P2sg+Loc		
Fig 1. A Turkish s	entence (trans	lated as "She/he ha	d not played at 1	he Ali Sami Yen Stadium yet.") with o	ne named entity tag and the possible		

Fig 1. A Turkish sentence (translated as "She/he had not played at the Ali Sami Yen Stadium yet.") with one named entity tag and the possible morphological analyses of the tokens in the named entity.

https://doi.org/10.1371/journal.pone.0244179.g001

- 1. a general method to explain predictions of any sequence-based NLP task by means of transforming them into multi-class classification problems,
- 2. a method to assess the impact of perturbations of input samples that relies on probability differences instead of the typical use of exact probabilities,
- 3. an encoding that distinguishes whether a feature absent in the perturbed sample was present in the original input, thereby capturing the knowledge of a removal operation,
- 4. a qualitative and quantitative evaluation of the proposed method for the NER task for the morphologically rich languages Turkish and Finnish, and
- 5. an open source software resource to replicate all results reported in this work [9].

The remainder of this paper is organized as follows: the Background section provides information required to follow the proposed method. After we relate our work to the current literature in the Related work section, we give the details of the method in the Explaining sequencebased NLP tasks section. The CAnalysis section details the results of applying our method to Turkish and Finnish NER datasets. Finally, the Conclusions and Future Directions section summarizes the main takeaways and contributions of this work along with future directions.

Background

LIME

Local Interpretable Model-Agnostic Explanations (LIME) [6] is a method for explaining the predictions of any machine learning model and is agnostic to the implementation of the model. It treats the model as a blackbox that produces a prediction along with an estimated probability. LIME belongs to the class of methods called additive feature attribution methods [10]. These methods yield a list of value pairs composed of a feature and its impact on the prediction. This list is regarded as an explanation of the prediction based on the magnitude and

the direction of the impact. Typically, these methods learn a linear model of the features to predict the expected probability of the prediction. The data samples required to train the linear model are obtained by perturbing the original input sample by randomly removing a feature.

In order to represent the features that are removed or retained during the perturbation, a binary vector z that is mapped to the original input x with a function h is used. The mapping depends on the model to be explained. For example, if a model expects the input sentence x to be in the bag-of-words form, x consists of word and frequency pairs. In this case, the binary vector z is composed of z_i s each of which indicate whether or not the ith word is retained. In other words, if z_i is 1, word i's bag of words frequency value remains the same as the frequency in the input sentence, otherwise it is set to zero.

Additive feature attribution methods are generally defined as

$$g(z) = \phi_0 + \sum_{i=1}^{\infty} \phi_i z_i \tag{1}$$

where z_i is the binary value that indicates whether feature *i* is retained or not, ϕ_i is a value that indicates the importance of feature *i*, and ϕ_0 is the bias. The function g(z) is the outcome of the linear model that estimates the probability f(x) which is obtained from the machine learning model. The following function is minimized to obtain the importance values ϕ_i :

$$\operatorname{argmin}_{z} L(f,g,\Pi(x,z)) + \Omega(g)$$

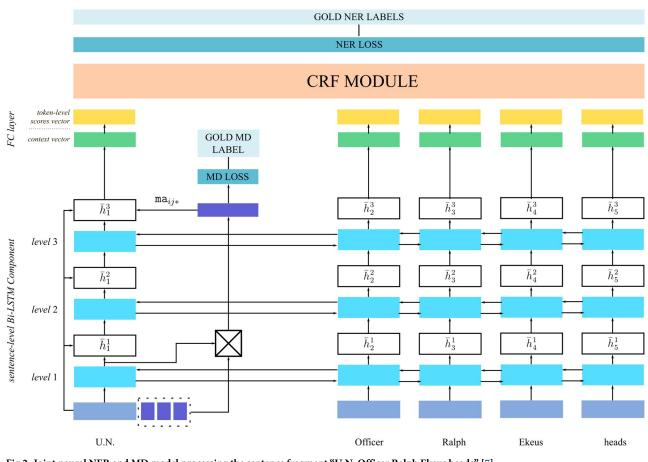
where *f* is the probability function of the model, $\Pi(x, z)$ is the local weighting function and $\Omega(g)$ constrains the complexity of *g*. For example, to explain a text classification model, one might set $\Pi(x, z)$ to an exponential kernel with cosine distance between *x* and *z*. Any function that satisfies the distance constraints, namely the non-negativity, zero distance if x = z, symmetry, and the triangle inequality $(d(x, z) \le d(x, y) + d(y, z))$, may be used for $\Pi(x, z)$. A reasonable choice for $\Omega(g)$ is a function that returns the number of words in the vocabulary. Accordingly, the loss function *L* is defined as the sum of the squared errors weighted by $\Pi(x, z)$:

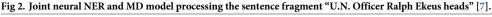
$$L(f,g,\Pi(x,z)) = \sum_{x,z=h(x)} \Pi(x,z) (f(x) - g(z))^2.$$

A neural NER tagger model

To demonstrate the method proposed in the Analysis Section, we use a tagger model [7] that jointly addresses the named entity recognition (NER) and the morphological disambiguation (MD) tasks. Fig 2 shows this model while processing a sentence fragment. Each word is represented as a fixed-size vector which is fed to the first layer of the sentence-level Bi-LSTM (bidirectional long short-term memory). A fixed-size vector representation for each possible morphological analysis of each word *i* is computed by a separate Bi-LSTM layer (not shown in the figure). These vectors (depicted as rectangles with a surrounding dashed line) which are denoted by ma_{*ij*} are multiplied with the context vector h_i^1 which is the output of the first layer of the sentence-level Bi-LSTM component. The model selects the one that has the maximum multiplication result, ma_{*ij*}, which becomes the disambiguated morphological analysis of the *i*th word.

Each level *l* of the sentence-level Bi-LSTM is fed with the concatenation of the previous level's output h_i^{l-1} and the original word representation. The output of the final layer of the sentence-level Bi-LSTM component \bar{h}_i^3 is concatenated with the most probable morphological





https://doi.org/10.1371/journal.pone.0244179.g002

analysis' vector ma_{ij^*} and fed into a fully connected (FC) layer to obtain the score vectors for each word. These score vectors denote the model's estimated score for each token-level entity tag to be the correct one for that position. These are then employed by a conditional random field (CRF) layer to decode the most probable path among all possible paths of token-level entity tags. Finally, the sequence of token-level entity tags form the output of the NER tagger for the whole sentence.

IOBES tagging scheme for named entity recognition

Named entities are labeled with types, such as 'PER' for person and 'LOC' for location. The IOB (Inside-Outside-Beginning) scheme uses particular prefixes for each token within a chunk to indicate whether the token is inside (I), outside (O), or beginning (B) of the named entity [11]. The IOBES scheme extends the IOB scheme to indicate the ending token and the single tokens with the 'E' and 'S' prefixes, respectively.

The labels are formed of the position prefix followed by '-' and the type of the entity. Thus, a named entity of 'LOC' type consisting of a single token would be labeled as 'S-LOC'. A named entity of 'LOC' type that consists of three tokens would be labeled as 'B-LOC', 'I-LOC', and 'E-LOC' in this order. All tokens that are not a part of any named entity are labeled as 'O'.

Morphologically rich languages

In morphologically rich languages, the morphology of words express a significant amount of grammatical information as opposed to other languages. This is realized by affixing the root words with morphemes that convey syntactic information. For example, possession is indicated using a suffix in Turkish (such as 'araba (car) + -im', yielding 'arabam' meaning 'my car'), whereas the same meaning is conveyed by the use of a word in English. Morphologically rich languages utilize affixes frequently to produce valid word forms, which renders morphological analysis very significant for such languages.

Various notations have been introduced to analyze the structure of derived words in morphologically rich languages. In our case, we utilize the notation introduced by Oflazer [12] for Turkish and the Universal Dependencies Project [13] for Finnish.

Related work

There are several approaches to explaining the results of machine learning models. Some machine learning models are self-explanatory, such as decision trees, rule-based systems, and linear models. For example, the output of a decision tree model is a sequence of answers to yes/no questions, which can be considered as explanations. For other models, special mechanisms should be designed to provide explanations. Explanation models aim to provide two types of explanations: i) model (or global) explanations, and ii) outcome (or local) explanations. Local explanations focus on the outcome resulting from specific input samples, whereas model explanations reveal information about the machine learning model in question. Explanation models further differ in their explanation methods, the types of machine learning model is that can be explained, and the type of data that can be explained [14]. According to the classification in [14], the method proposed in this work is a model-agnostic *features importance* explainer, since it aims to reveal the importance of each feature given an input sample.

The method proposed in this work (EXSEQREG) is inspired by the LIME approach [6] which explains the predictions of any model. It achieves this by perturbing the input to assess how the predictions change. LIME uses a binary vector to indicate whether a feature is perturbed, as described in the LIME section. The binary vector (z) indicates the presence or absence of a feature. One shortcoming of this representation is that it does not convey whether a feature that is absent in the perturbed version is due to removal, since it may have been absent in the original input. In other words, a zero value may indicate two states: the feature does not exist at all or it is perturbed. Since this distinction may be significant in an explanation, we modified this scheme to remedy this. We follow an encoding scheme where we mark the features that are present but removed with minus one, the features that are present and not removed with one, and the features that are not present at all with zero. Furthermore, we focus on the probability differences induced by perturbations as opposed to the exact probabilities that are utilized by LIME.

A recent approach called LORE [15] learns a decision tree using a local neighborhood of the input sample. The method then utilizes this decision tree to build an explanation of the outcome by providing a decision rule to explain the reasons for the decision and a set of counterfactual rules to provide insights about the impacts of the changes in the features.

The method proposed in our work is part of a general class of methods called additive feature attribution methods [10]. Methods from this family include DeepLIFT [16], layer-wise relevance propagation method [2], LIME [6], and methods based on classic Shapley value estimation [1, 4, 17]. DeepLIFT aims to model the impact of altering the values assigned to specific input parts. Layer-wise relevance propagation works similar to DeepLIFT, however, in this case, the altered values are always set to zero. Shapley value estimation depends on the average of prediction differences when the model is trained repeatedly using training sets perturbed by removing a single feature *i* from a subset *S* of all unique features. Sampling methods for efficiently computing Shapley values are also offered [4]. All these methods, including LIME, depend on solving linear models of binary variables similar to Eq 1.

An explanation method for NER based on LIME has been proposed by [18]. The method treats input sentences as word sequences and ignores fine-grained features such as part-of-speech tags which are often attached to words as part of the input. The resulting explanation is a vector of real numbers that indicate the impact of each word. The method is restricted to models that are limited to token-level named entity tag prediction. However, every token is dependent on each other in the named entity recognition task. Many models exploit this dependency and combine token-level named entity tag prediction probabilities to have a single named entity prediction probability for the entire token sequence of the entity. Contrary to this method, in this work, we aim to handle this dependency issue by proposing a special transformation procedure, which is detailed in the Calculating probabilities section for named entity recognition.

LIME defines a text classification problem conditioned on features that correspond to the frequency of unique words in the input sentence. To obtain the explanation vector for a given prediction, the input is perturbed by selecting a random set of words and eliminating all instances from the input sentence, thus removing the bag-of-words frequency values for the corresponding words from the input. This causes problems while explaining models that employ sequence processing constructs like RNN because a bag-of-words feature is devoid of information about the positions of the words within a sentence. This makes it difficult to relate a specific feature to a certain portion of the input sentence. Instead, selecting random subsequences (or substrings if we ignore tokenization) from the input sentence, designating these as distinct features, and removing these new features would both perturb the original sentence and enable specifying the specific position of the preturbation. These position-aware features are used in another extension of LIME to explain the prediction of such models [19]. In this work, however, we are only interested in the impact of features in a specific region in the sentence, so it is not required to have position-aware features.

The interpretation of machine learning models for NLP became significant subsequent to the success achieved by neural model. Although they achieve state-of-the-art results for many tasks, their black box nature leaves scientist curious about whether these models learn relevant aspects. For non-neural models, the approach was to provide mechanisms for explanations of features and their importance. However, the complexity of neural models has rendered explanations for models or specific outcomes very difficult. One approach is to use auxiliary diagnostic models to assess the amount of linguistic knowledge that is contained in a given neural representation [20-24].

Another prominent approach is to exploit attention mechanisms in the models [25, 26] to explain specific outcomes by attaching importance values to certain input features, like ngrams, words, or characters that make up the surface forms. Most of these methods modify the input samples so that they are reflected as changes in the output or the inner variables of the models. Other works exploit specially created datasets to assess the performance of an NLP task. For example, a custom dataset derived from a corpus of tasks related to the theory of mind was used to explore the capacity of a question answering model to understand the first and second-order beliefs and reason about them [27]. Custom datasets are also used when try-ing to test whether the semantic properties are contained in word representations by using a special auxiliary diagnostic task that aims to predict whether the word embedding contains a semantic property or not [28]. Finally, approaches have been proposed to explain machine learning models by introducing latent variables to models [29] or that produce inherently interpretable output such as via word alignment information in machine translation [30].

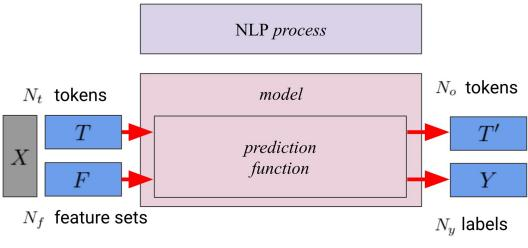
Explaining sequence-based NLP tasks

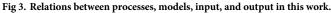
This section introduces a method for explaining specific predictions of models trained for sequence-based NLP tasks. Essentially, the method provides explanations about which part of the input impacts the prediction of a given neural model. The method produces an explanation vector of scores that indicate the impact of the features used by the model. This vector can be utilized in offering an explanation to the user of the model's prediction. For example, a model trained for classifying the sentiment of a sentence may rely on features such as the specific words that occur in the sentence, the position and the number of punctuation marks in the sentence, or the content of the fixed-size vector representations pretrained for each word. In this sentiment classification task, the user should be suspicious of a model if words that have clear negative sentiment are effective in a positive sentiment prediction.

Defining NLP tasks

We define NLP tasks as *processes* that transform input consisting of a sequence of tokens along with a set of features into a sequence of labeled tokens. Fig <u>3</u> provides an overview of NLP processes. In this work, we denote the input with X, the tokens for input with T and for output with T', the number of tokens for input with N_t and for output with N_o , the output labels with Y, and the number of output labels with N_y . These *processes* are implemented by *models*. Each *model* has a *prediction function* that maps X to T' and Y. The model architecture determines the size and the contents of the feature sets F. An example for a type of feature could be the word embedding that corresponds to a token in T. This is a flexible definition that applies to nearly all NLP tasks.

Some NLP tasks and their corresponding parameters are shown in Table 1. The sentiment classification task can be associated with the question: "Is the sentiment of the sentence X positive?". The expected output is simply "Yes" or "No". In this case, there are no token outputs, thus $N_o = 0$ and the cardinality of the label space is two (or |Y| = 2). The word sense disambiguation task can be expressed with the question "What is the sense of the word X?" whose answer





https://doi.org/10.1371/journal.pone.0244179.g003

Task	Т	F	T'	Y
Sentiment classification (model 1)	"Great music!" $N_t = 2$	A feature set for each token, $N_f = 2$	$N_o = 0$	'YES' $N_y = 1$
Sentiment classification (model 2)	"Great music!" $N_t = 2$	A feature set for the whole sentence, $N_f = 1$	$N_o = 0$	'YES' $N_y = 1$
Word sense disambiguation	"We bought gas for the car ." $N_t = 6$	A feature set for each token, $N_f = 6$	$N_o = 0$	Sense = automobile $N_y = 1$
Named Entity Recognition (in Turkish)	"Henüz Ali Sami Yen Stadyumu taşınmamıştı.", $N_t = 6$	A feature set for each token, $N_f = 6$	$N_o = 0$	"O B-LOC I-LOC I-LOC E-LOC O" $N_y = N_t = 6$
Machine translation (from Turkish to English)	"Henüz Ali Sami Yen Stadyumu taşınmamıştı.", $N_t = 6$	A feature set for each token, $N_f = 6$	"Ali Sami Yen Stadium was not relocated yet." $N_o = 8$	$N_y = 0$
Morphological disambiguation (in Turkish)	"Henüz Ali Sami Yen Stadyumu taşınmamıştı.", $N_t = 6$	A feature set for each token, $N_f = 6$	"Henüz Ali Sami Yen Stadyum +u taşın+ma+mış+tı" N _o = 6	"Henüz Ali Sami Yen Stadyum+Acc taşın+Neg+PastPart+Past", N _y = 6

Table 1. Selected examples of NLP tasks that can be covered by the method.

https://doi.org/10.1371/journal.pone.0244179.t001

is one of the expected word senses. In this case, again, $N_o = 0$ while $N_y = 1$, but the cardinality of the output label space is the number of possible senses. The NER task can be expressed as a mapping from each input token to a named entity tag. As such, $N_o = 0$, $N_y = N_t$ and the cardinality of the output label space is the number of token tag sequences of length N_y . Machine translation can also be defined by this scheme by setting $N_t > 0$, $N_o > 0$, $N_y = 0$, and the cardinality of the output token space to the number of token sequences of length N_o . In another case, the task may require both output tokens and output labels, like in morphological disambiguation which we give an example in Table 1. This scheme is flexible enough to express models that employ features concerning the whole sentence. For example, an alternative version of the example for sentiment classification could have a single feature set for the whole sentence (e.g. sentence embedding). The parameter configuration for this case would be $N_t > 0$, $N_f = 1$, $N_o = 0$, and $N_v = 1$.

EXSEQREG: Explaining sequence-based NLP tasks with regions

This section describes the proposed framework for explaining neural NLP models. For illustration purposes, we use a specific NER tagger as a use case. We describe our method using a set of variables along with the indices *i*, *t*, *j*, and *k* (see Table 2). These indices are used to refer to input sentence X_i as the *i*th sentence in the dataset, feature set F_{it} corresponding to t^{th} token in sentence *i*, and label Y_{it} corresponding to t^{th} token in sentence *i*. Fig 4 depicts an example that utilizes these variables. For the NER model, Y_{it} is the token-level named entity tag, e.g. 'B-PER', 'I-PER', 'I-LOC', and similar. The input to the NER tagger consists of the morphological analyses, the word embeddings and the surface forms of the tokens. The NER tagger

Variable	Description	
i, X	input sequence index and input sequence	
<i>t</i> , <i>T</i>	token index and token sequence	
<i>f</i> , <i>F</i>	feature and set of features	
Y	label sequence	
j, R	region index in sentence and set of regions	
π, Π	perturbed sentence and set of perturbed sentences	
k, K	label <i>k</i> and number of labels	
$e_{ij}^{k\star}$	explanation vector for region j in sentence i for label k	

Table 2. Summary of variables used by the explanation method.

https://doi.org/10.1371/journal.pone.0244179.t002

	T_{it}	Amazon	Web	Servicesin	pääevankelista	Jeff	Barr	kerto	00
X_i	t	1	2	3	4	5	6	7	$N_t = 7$
ı	Y_{it}	B-PRO	I-PRO	E-PRO	0	B-PER	E-PER	0	$N_y = 7$
PRODUCT					PERSON				
		Region r_{il}				Region r_{i}	2		

t	Morphological analyses	Feature sets	$\mathbb{F}_{i1} = \cup_{t=1}^3 F_{it}$	$\mathbf{e}_{i1}^{\mathtt{PRO}\bigstar}$
1	 Amazo ~NOUN~N~Case=Gen Number=Sing Amaz ~NOUN~N~Case=Ill Number=Sing Amazo ~PROPN~N~Case=Gen Number=Sing Amazon ~PROPN~N~Case=Nom Number=Sing Amazon ~ADJ~A~Case=Nom Degree=Pos Number=Sing Amazon ~NOUN~N~Case=Gen Number=Sing Amazon ~PROPN~N~ Amazon ~NOUN~N~Case=Gen Number=Sing amazon ~NOUN~N~Case=Nom Number=Sing amazon ~NOUN~N~Case=Nom Number=Sing 	F_{il} Case=Gen Number=Sing Case=Ill Case=Nom Degree=Pos	FeatureNumber=SingCase=NomCase=GenTense=PastTypo=YesDegree=Pos	
2	- Web ~PROPN~N~Case=Nom Number=Sing - Web ~PROPN~N~ - Web ~PROPN~N~Case=Nom Number=Sing - Web ~NOUN~N~Abbr=Yes Case=Nom Number=Sing - web ~NOUN~N~Case=Nom Number=Sing	<i>F_{i2}</i> Case=Nom Number=Sing Abbr=Yes Case=Nom	Person=1 VerbForm=Fin Mood=Ind Abbr=Yes Case=Ill	
3	 Services ~PROPN~N~Case=Gen Number=Sing Servicesi ~PROPN~N~Case=Gen Number=Sing Servicesin ~ADV~Adv~ Servicess ~PROPN~N~Case=Gen Number=Sing Typo=Yes Servicest\u00e4 ~VERB~V~Mood=Ind Number=Sing Person=1 Tense=Past VerbForm=Fin Voice=Act Servicet\u00e4 ~VERB~V~Mood=Ind Number=Sing Person=1 Tense=Past VerbForm=Fin Voice=Act Servicet\u00e4\u00e4 ~VERB~V~Mood=Ind Number=Sing Person=1 Tense=Past VerbForm=Fin Voice=Act Servicet\u00e4\u00e4 ~VERB~V~Mood=Ind Number=Sing 	F_{i3} Case=GenNumber=SingTypo=YesMood=IndPerson=1Tense=PastVerbForm=FinVoice=Act	Voice=Act	

Fig 4. Explanation of a NER tagger's prediction where $N_t = 7$, $N_f = 7$, $N_y = 7$, $N_o = 0$. X_i is the *i*th sentence. Only first seven tokens of the sentence are shown due to space constraints which is translated as "Jeff Barr, the chief evangelist of Amazon Web Services, says . . .". Region r_{i1} is labeled as a 'PRO' entity tag. All possible morphological analyses of 1, 2, and 3 tokens (*t*) in region r_{i1} that are used to form feature sets F_{it} are shown. The union of all F_{it} in region r_{i1} yields the set of morphological tags \mathbb{F}_{i1} . e_{i1}^{PRO*} is the resulting explanation vector.

https://doi.org/10.1371/journal.pone.0244179.g004

exploits the information conveyed by the morphological tags within the analyses. The details of the NER tagger can be found in the A neural NER tagger model section.

The method proposes the concept of region, which is used to refer to a specific part of the input sentence. For example, for the NER task, regions refer to named entities which may span several consecutive tokens. Regions are used to associate features and predictions related to a segment of the input. Fig 4 shows a Finnish sentence with two regions marking named entities, one of type 'PRODUCT' and the other of type 'PERSON'.

We define an explanation vector $\mathbf{e}_{ij}^{k\star}$ to explain the prediction of label k for the jth region of sentence *i*. This vector's length equals the number of unique features in the model. The regions are denoted by a sequence of integers that give the positions of the tokens belonging to the region. For the NER problem, k is the named entity tag and the number of unique features is equal to number of unique morphological tags in the model. The values of the dimensions of $\mathbf{e}_{ij}^{k\star}$ represent the impact of their corresponding features.

A full example of the NER task is depicted in Fig 4 where T_i is the sequence of words in sentence X_i and N_t is the number of words. There are no output tokens for this task, thus $N_o = 0$. There is a label and a list of morphological analyses corresponding to each input token, making $N_y = N_t = N_f$. The regions which contain each named entity are denoted as r_{ij} . As shown in the figure, r_{i1} spans the first three tokens, 'Amazon Web Servicesin', and is labeled with named entity tag 'PRO' which signifies a product name. This can be seen by observing the Y_{it} values which are the token-level named entity tags. The lower part of the figure lists all possible morphological analyses for each token t and its feature sets F_{it} originating from these lists. The union of every F_{it} in the region r_{i1} is denoted as \mathbb{F}_{i1} . The explanation vector $\mathbf{e}_{i1}^{\text{PRO*}}$ in the lower right part of the figure contains a real value for each feature in \mathbb{F}_{i1} . The diagram indicates that 'Case = Nom' contributes positively to the 'PRO' prediction. On the other hand, the presence of the 'Number = Sing' and 'Case = Gen' morphological tags is expected to decrease the probability of the 'PRO' named entity tag. This is a simple example where the explanations can be viewed as the degree to which a morphological tag is responsible for identifying a specific named entity tag.

The remainder of this section describes the main steps required to calculate $\mathbf{e}_{ii}^{k\star}$:

- 1. Perturbing X_i to obtain a set of sentences Π_i (the Perturbation section).
- 2. Calculating probability changes corresponding to all regions r_{ij} of X_i using sentences in Π_i (the Calculating probabilities section).
- 3. Defining and solving a special regression problem corresponding to every region r_{ij} in every perturbed sentence in Π_i (the Computing importance values section).

Perturbation

NLP tasks are divided into several classes according to their region types. The widest regions span entire sentences, such as in the case of sentiment classification. The regions within sentences may be contiguous or not. For example, the NER task is almost always concerned with contiguous regions but the co-reference resolution task or the multi-word expression detection task is usually characterized by noncontiguous regions.

In all of these cases, the j^{th} region in sentence i is denoted as r_{ij} and represented by a sequence of integers that correspond to the positions of the tokens in the region. We define R_i as the set of all regions r_{ij} in X_i . For every r_{ij} in R_i , we perturb X_i by only modifying the features that are found in that region. A region r_{ij} in the NER task is represented with a sequence of integers, i.e. (*start*, ..., *end*) where *start* and *end* are the first and last position indices of the words in the region. For example, in the Turkish sentence "Henüz Ali Sami Yen Stadyumu'nda oynamamıştı", there exists a single region which spans the words 2 to 5, i.e. (2, 3, 4, 5).

The set of features subject to perturbation in region r_{ij} is defined as $\mathbb{F}_{ij} = \bigcup_{t \in r_{ij}} F_{ii}$. We perturb X_i by independently removing each feature $f \in \mathbb{F}_{ij}$ from X_i to obtain $\pi_{ij} = \{ r \in \mathbb{N} \setminus \{X_i, j, f\} : f \in \mathbb{F}_{ij} \}$. The expression $r \in \mathbb{N} \setminus \{X_i, j, f\}$ denotes a sentence originating from sentence X_i where all instances of feature f are removed from all F_{it} in

		π_{i1}^{\emptyset}	π^1_{i1}	π_{i1}^2	π^{12}_{i1}
	$\left(\right)$	Number=Sing	Number-Sing	Number=Sing	Number=Sing
		Case=Nom	Case=Nom	Case-Nom	Case=Nom
		Case=Gen	Case=Gen	Case=Gen	Case=Gen
		Tense=Past	Tense=Past	Tense=Past	Tense=Past
		Typo=Yes	Typo=Yes	Typo=Yes	Typo=Yes
		Degree=Pos	Degree=Pos	Degree=Pos	Degree=Pos
$\mathbb{F}_{i1} \prec$		Person=1	Person=1	Person=1	Person=1
		VerbForm=Fin	VerbForm=Fin	VerbForm=Fin	VerbForm=Fin
		Mood=Ind	Mood=Ind	Mood=Ind	Mood=Ind
		Abbr=Yes	Abbr=Yes	Abbr=Yes	Abbr=Yes
		Case=Ill	Case=Ill	Case=Ill	Case=Ill
	ſ	Voice=Act	Voice=Act	Voice=Act	Voice=Act

Fig 5. The change in \mathbb{F}_n corresponding to every perturbed sentence π_n^r is depicted. Crossed out morphological tags are removed from \mathbb{F}_n . Morphological tags which are not already present are not shown.

https://doi.org/10.1371/journal.pone.0244179.g005

region r_{ij} . The unperturbed version of X_i is denoted as π_{ij}^{\emptyset} . Fig 5 shows the change in \mathbb{F}_{ij} corresponding to each perturbed version π_{ij}^r . To form π_{i1}^1 , the morphological tag 'Number = Sing' is removed from the morphological analyses of tokens 1, 2, and 3 (e.g. 'Amazo|~ NOUN~N~Case = Gen|Number = Sing' to yield 'Amazo|~NOUN~N~Case = Gen'). The collection of π_{ij} 's results in a set Π_i consisting of at most $\sum_{j'=1}^{|R_i|} |\mathbb{F}_{ij'}|$ perturbed sentences, which is at most $|R_i| \times |M|$ where M is the set of unique features in the model. Unlike the named entity recognition task where M is low, this perturbation strategy might be problematic for other tasks where the number of unique features is very high. For example, the number of features that are constructed combinatorially from input segments become very large as sentence lengths increase. In such cases, the feature to be removed could be selected in a uniformly random manner from \mathbb{F} . This is repeated for several times to form a set of perturbed samples with a feasible size.

Eventually, a set of perturbed samples π_{ij} for each region r_{ij} is obtained to be used as input to the prediction function of the model.

Calculating probabilities

In this step, we seek to obtain a matrix of label prediction probabilities P_{ij} where the r^{th} row corresponds to the r^{th} perturbed version of X_i in π_{ij} , namely π_{ij}^r . Each row of P_{ij} is a vector p_{ij}^r of length K where each dimension corresponds to a label k of the task at hand. Thus the size of P_{ij} is $|\pi_{ij}| \times K$.

Depending on the task and the model, p_{ij}^r might be computed by the model itself. For instance, a sentiment classification model might yield the probability of the positive label directly. On the other hand, it might be necessary to compute p_{ij}^r using some output of the model. Some models include a component which indirectly corresponds to the prediction probability of each label *k* in a region r_{ij} . For example, the model implementing the NER task (described in the A neural NER tagger model section) does not directly output the probability of the presence of a named entity in a given region. The model aims to find the contiguous sequence of tokens referring to named entities in the given sentence. To do this, it assigns a

score to each possible IOBES tag attached to each word in the sentence. It then selects the most probable sequence of tags over all possible sequences of IOBES tags for the sentence. However, for explanation purposes, we are only interested in the labels of the named entity regions r_{ii} .

To provide an explanation for the prediction in region r_{ij} for tasks that are not classification problems, we need a mechanism for transforming them into multi-class classification problems. For the NER task, the IOBES tags in the region must be transformed to named entity tags. The transformation procedure selects paths satisfying the following regular expression "S-TAGTYPE | B-TAGTYPE,[I-TAGTYPE]*,E-TAGTYPE | O+". The resulting path list is filtered so that it only includes paths with a single entity. We omit paths that result in multiple entities or paths that are invalid (e.g. starting with a 'I-' prefix) in the region as the trained model consistently attaches very low probabilities to such cases. For other NLP tasks, one should start with enumerating all the possible prediction outcomes in a given region r_{ij} . If the number of total outcomes in a region is very high, it is advised to omit the outcomes which are expected to have very low probabilities. After this filtering, each remaining outcome is considered as a label.

In Fig.6, we present the correct sequence of tags for a Turkish named entity tag 'LOC'. This is one of the 13^4 possible sequences. The total number of possible sequences is calculated by multiplying the number of possible token-level tags at each token position *t*. In this case, the total number of possible sequences is calculated as $(4^*K + 1)^N$ where *K* is equal to the number of entity types and *N* is the number of tokens.

After this transformation procedure, the NER task which is originally a sequence tagging problem is reduced to a classification problem with *K* classes. The NER model involves score

	Henüz	Ali	Sami	Yen	Stadyun	nu	taşınmamıştı.
B-PER		S _{2,1}	S 3,1	S _{4,1}	s _{5,1}		
I-PER		<i>S</i> _{2,2}	S 3,2	S 4,2	S 5,2		
E-PER	_	S _{2,3}	S 3,3	S 4,3	S 5,3	$p_{ij}^1(1)$	PER
B-LOC	_	S _{2,4}	S _{3,4}	<i>S</i> _{4,4}	S 5,4		
I-LOC	_	S _{2,5}	S 3,5	> <i>S</i> 4,5	S 5,5		
E-LOC	_	S _{2,6}	S 3,6	S 4,6	••• <i>S</i> _{5,6}	$p_{ij}^1(2)$	LOC
B-ORG		S _{2,7}	S 3,7	S 4,7	S 5,7		
I-ORG	_	S _{2,8}	S 3,8	S 4,8	S 5,8		
E-ORG		S _{2,9}	S 3,9	S 4,9	S 5,9	$p_{ij}^1(3)$	ORG
S-PER	_	N/A	N/A	N/A	N/A		
S-LOC	_	N/A	N/A	N/A	N/A		
S-ORG	_	N/A	N/A	N/A	N/A		
0	_	s _{2,10}	S 3,10	S 4,10	s _{5,10}	$p_{ij}^1(4)$	0

Fig 6. A NER task for a Turkish sentence (meaning "Ali Sami Yen Stadium had not been relocated yet."). The token-level tag predictions for each position are shown with their scores $s_{t,o}$. The correct sequence of the token-level named entity tags are marked in red. Single token entities are not applicable to multiple token entities, thus their scores are N/A.

https://doi.org/10.1371/journal.pone.0244179.g006

variables $s_{t,o}$ which are used to predict IOBES tags (*o*) for each position *t*, as depicted in Fig 6. During normal operation, the NER model feeds these scores to a CRF layer. The CRF layer treats these scores as token-level log-likelihoods and uses the learned transition likelihoods to choose the most probable path (see the A neural NER tagger model section). For the purposes of the explanation method, we define the probability of the sequence corresponding to entity tag *k* in named entity region r_{ij} as

$$p_{ij}^r(k) = P(k|\pi_{ij}^r) = \frac{\exp\left(\texttt{score}(\pi_{ij}^r,k)\right)}{Z_{ii}^r}$$

where $score(\pi_{ij}^r, k)$ is the total score of entity tag k using the score variables $(s_{t,o})$ in the region and Z_{ij}^r is $\sum_{k'} \exp(score(\pi_{ij}^r, k'))$. We also define the same probability for region r_{ij} in the unperturbed sentence X_i and refer to it as p_{ij}^{\emptyset} .

Computing importance values

The previous steps of the method produce a π_{ij} and P_{ij} for each region r_{ij} . The final step aims to produce an explanation for every label k for every region r_{ij} . An explanation e_{ij}^k for label k of region j in sentence X_i is a vector which contains one dimension for each feature in the model. Each element of e_{ij}^k indicates the impact of a feature m from M for predicting label k, where Mis the set of features used in the model. Note that a region in a given sentence X_i is not always related to all features, thus the number of features $|\mathbb{F}_{ij}|$ related to region r_{ij} is usually smaller than |M|. This guarantees $|M| - |\mathbb{F}_{ij}|$ dimensions to be zero. For example, for the NER task in this work, most of the morphological tags are not related to all regions.

We add the original sentence X_i to π_{ij} together with $|\mathbb{F}_{ij}|$ perturbed sentences to obtain a set of $|\mathbb{F}_{ij}| + 1$ sentences. We first form a matrix \mathbb{C}_{ij} of size $(|\mathbb{F}_{ij}| + 1) \times |M|$ where the *r*th row corresponds to π_{ij}^r if $r \leq |\mathbb{F}_{ij}|$. The last row of \mathbb{C}_{ij} corresponds to the unperturbed version of X_i . Every row of \mathbb{C}_{ij} is composed of ones, minus ones, and zeros signifying whether the feature that corresponds to the m^{th} position was i) present and retained, ii) present and removed, and iii) was not present in input, respectively. We chose this scheme rather than using only ones and zeros to mark presence and absence because the latter one penalizes the features that were present but removed by perturbation.

Secondly, we form a matrix $\Delta \mathbb{P}_{ij}$ of size $K \times (|\mathbb{F}_{ij}| + 1)$. The last column is set to $\vec{0}$ as there is no perturbation in the original sentence, and the r^{th} column of the first $|\mathbb{F}_{ij}|$ columns is equal to $p_{ij}^r - p_{ij}^{\emptyset}$. In other words, the entry (k, r) of $\Delta \mathbb{P}_{ij}$ contains the difference induced in the probability of predicting label k after the perturbation described by the row r of \mathbb{C}_{ij} .

The matrices \mathbb{C}_{ij} and $\Delta \mathbb{P}_{ij}$ are then combined in the loss function of ridge regression which employs regularization on the explanation vector

$$||\Delta \mathbb{P}_{ij}(k,:) - \mathbb{C}_{ij}e_{ij}^{k}||_{2}^{2} + ||e_{ij}^{k}||_{2}^{2}$$
(2)

and minimized with respect to e_{ij}^k . We use notation A(i,:) to refer to the i^{th} row of matrix A. We call the corresponding solution as \mathbf{e}_{ii}^{k*} . We give the pseudo-code of the method in Algorithm 1.

Let us consider a very simple task, and assume that there are two features *Non-emotional* and *Emotional*. There are three labels *Positive*, *Negative*, and *Neutral*. Thus |M| is 2 and K is 3. Let's further assume that the sentence *i* consists of a single region which spans the whole sentence and both features are present in this region. This gives us a single region r_{i1} and as there are two features $|\mathbb{F}_{i1}|$ is 2. Thus $\Delta \mathbb{P}_{i1}$ is of size $3 \times (2 + 1)$ and \mathbb{C}_{i1} is of size $(2 + 1) \times 2$. Let's

choose the entries of these matrices so that we observe that the probability of predicting '*Positive*' label for the sentence increases when

- feature Non- emotional was present and removed, and
- Emotional was present but not removed.

This is represented in the first row of \mathbb{C}_{i1} (i.e. [-1, 1]) and in $\Delta \mathbb{P}_{i1}(1, 1)$ (i.e. 0.3) in the following equations. We chose the other values so that the probability of predicting '*Positive*' decreased (i.e. -0.1) when feature '*Emotional*' was present and removed, and feature '*Non-emotional*' was present but not removed.

$$\Delta \mathbb{P}_{i1}(1,:) = \begin{bmatrix} 0.3 & -0.1 & 0 \end{bmatrix}^{\mathrm{T}}$$
(3a)

$$\mathbb{C}_{i1} = \begin{bmatrix} -1 & 1 \\ 1 & -1 \\ 1 & 1 \end{bmatrix}$$
(3b)

According to the definitions above, we can define the explanation vector for label *Positive* as

$$\mathbf{e}_{i1}^{1\star} = \underset{e_{i1}^{1}}{\operatorname{argmin}} ||\Delta \mathbb{P}_{i1}(1,:) - \mathbb{C}_{i1}e_{i1}^{1}||_{2}^{2} + ||e_{i1}^{1}||_{2}^{2}.$$
(4)

When we solve it, we obtain

$$\mathbf{e}_{i1}^{1\star} = \begin{bmatrix} -0.08 & 0.08 \end{bmatrix}^T \tag{5}$$

which can be interpreted as feature '*Non-emotional*' has a negative impact on the prediction of label '*Positive*', but '*Emotional*' has an opposite impact.

Similar to the toy task given above, we can apply the method to the case task by setting up $\Delta \mathbb{P}$ and \mathbb{C} matrices according to the actual parameters. For example, the Finnish NER dataset requires *K* and |M| to be set to 10 and 89, respectively. These values are 3 and 181, respectively, for the Turkish NER dataset. The method provides the explanation vectors \mathbf{e}_{ij}^k for every entity tag *k* in every region r_{ij} for every sentence X_i . The values in the m^{th} dimension of this vector are predictions on how much and in which direction m^{th} morphological tag impacts the prediction of entity tag *k* in region r_{ij} .

Algorithm 1 The explanation method for sequence-based NLP tasks. predict function relies on the model to obtain the probabilities for each label *k*.

 $X \leftarrow$ set of sentences to be explained

 $K \leftarrow$ number of classes

for i = 1 to |X| do

for all region j in sentence X_i do

 $\mathbb{F}_{ii} \leftarrow$ set of features in r_{ii}

 $\pi_{ii} = \{ \texttt{remove}(X_i, j, f) : f \in \mathbb{F}_{ii} \} \cup \{X_i\}$

for all perturbed sentence π_{ii}^r in π_{ij} **do**

 $p_{ii}^r \leftarrow \text{vector of probabilities of all labels using predict}(\pi_{ii}^r)$

 $\Delta \mathbb{P}_{ii} \leftarrow \text{filled such that } r^{\text{th}} \text{ column is } p_{ii}^r - p_{ii}^{\emptyset} \text{ and the last column is } \vec{0}$

 $\mathbb{C}_{ii}(r,:) \leftarrow$ vector of zeros, minus ones, and ones representing the perturbed sen-

tence π_{ij}^r

for all label k do

 $\mathbf{e}_{ij}^{k\star} = \mathrm{argmin} ||\Delta \mathbb{P}_{ij}(k,:) - \mathbb{C}_{ij} \mathbf{e}_{ij}^k||_2^2 + ||\mathbf{e}_{ij}^k||_2^2$

Analysis

To assess the proposed method, two NER taggers were trained for Turkish and Finnish with appropriate datasets [7]. A standard training regime was followed as in the paper that introduced the NER tagger model [7]. However, 100 dimensional emdeddings were used instead of 10.

As the NER tagger jointly models the NER task and the morphological disambiguation (MD) task, two data sources are required for each language (Table 3). For Finnish, we used a NER dataset of 15436 sentences for training NER related parts of the model [31, 32]. For MD related parts, we used 172,788 sentences from the Universal Dependencies dataset [13] using the modified version [33] of the UdPipe morphological tagger [34] to obtain all possible morphological analyses instead of the most probable morphological analyses provided by the original version.

For Turkish, we used the most prevalent NER dataset which includes the correct MD labels, but, unfortunately, omits the other morphological analyses required for training the model. The dataset which includes all morphological analyses was obtained from the repository associated with the article which introduced the NER tagger [7].

Results

The evaluation of explanation methods remains an active research area. Several approaches have emerged ranging from manual assessments to qualitative and qualitative methods with no consensus as of yet [35]. To evaluate the explanation vectors, we utilize three metrics based on the mean of standardized importance values ($\hat{\mu}_k$), the distribution of standardized importance values across the corpus ($\hat{\mathbb{E}}^k(m)$), and the mutual information gain ($MI_{k,m}$), which are defined in the next section.

We evaluate the explanations as follows:

- 1. As a form of qualitative evaluation, the average importance values for each morphological tag *m* (denoted as $\hat{\mu}_k(m)$) are ranked in order of significance. This ranking is compared with the expected ranking based on our knowledge of the language features.
- 2. We visually inspect the importance values of the morphological tags using $\mathbb{E}^{k}(m)$.
- 3. We determine the morphological tags that are important for all entity tags using $\hat{\mu}_k(m)$.
- 4. As a quantitative approach, we calculate the mutual information gain between each morphological tag (m) and entity tag (k) denoted as $MI_{k,m}$ and rank the morphological tags according to this metric to observe the number of matches with the results of the proposed method.

Table 3. The hyperparameters and region-related statistics for Turkish and Finnish NER datasets.

Lang.	M	K	# regions	r per sentence	ORG	TIT	PER	TIM	LOC	DATE	PRO	MISC	EVENT	OUTSIDE
Turkish	181	3	22364	1.85	6268	-	9318	-	6778	-	-	-	-	-
Finnish	89	10	25578	2.27	9101	631	2229	5148	2040	956	4467	908	93	5

https://doi.org/10.1371/journal.pone.0244179.t003

 Finally, we designed an experiment to observe whether removing the higher ranked morphological tags more significantly decreases the performance in comparison to the removal of lower ranked tags.

These approaches are used to evaluate the computed explanation vectors for Turkish and Finnish. The code for computing the metrics are shared with the research community on a public website [9].

Metrics

Two separate NER models are trained for Finnish and Turkish to demonstrate the proposed method. We process the corpora so that F_{it} is the union of all morphological tags in all possible morphological analyses of the t^{th} word in the i^{th} sentence. We then employ the explanation method given in Algorithm 1 to obtain the explanation vectors $\mathbf{e}_{ij}^{k\star}$ of size |M| for every named entity region r_{ii} in every sentence X_i by solving Eq.2.

We then calculate

$$\mu_k = \frac{\sum_{i,j} \mathbf{e}_{ij}^{k\star}}{N_k},\tag{6a}$$

$$\sigma_{k} = \sqrt{\frac{\sum_{ij} \left(\mathbf{e}_{ij}^{k\star} - \mu_{k}\right)^{2}}{N_{k}}},\tag{6b}$$

$$\hat{\mathbf{e}}_{ij}^{k\star} = \frac{\mathbf{e}_{ij}^{k\star} - \mu_k}{\sigma_k} \tag{6c}$$

$$\hat{\mu}_{k} = \frac{\sum_{ij} \hat{\mathbf{e}}_{ij}^{k*}}{N_{k}}.$$
(6d)

where N_k is the number of named entity regions labeled with the named entity k in the corpus. The μ_k and σ_k are vectors of size |M| where each dimension is the mean and variance of the importance values of the corresponding morphological tag m. The $\hat{\mathbf{e}}_{ij}^{k\star}$ is obtained by standardizing the values using the mean and variance of $\mathbf{e}_{ij}^{k\star}$. The $\hat{\mu}_k$ is the standardized version of μ_k .

Furthermore, we define

$$\hat{\mathbb{E}}^{k}(m) = \begin{bmatrix} \hat{\mathbf{e}}_{ij}^{k\star}(m) : \forall i, j \end{bmatrix}$$
(7)

as a vector containing all values in the m^{th} dimension of all explanation vectors in all regions r_{ij} with label k. This variable is useful in analyzing the distribution of standardized importance values across the corpus.

The metric $MI_{k,m}$ is defined to quantify the information given by a morphological tag *m* to predict an entity tag *k* in any given region. To calculate this metric, a pair of vectors (L_k , $\Phi_{k,m}$) are defined. Each vector has N dimensions which correspond to the total number of regions in the corpus. Each dimension in L_k is set to 1 if the region is labeled with entity tag *k*, otherwise to 0. Likewise, each dimension of $\Phi_{k,m}$ is set to 1 if the region contains morphological tag *m*, otherwise to 0. Using these vectors, the mutual information score is computed for each pair of *k* and *m*:

$$MI_{k,m} = \sum_{j=0}^{1} \sum_{j'=0}^{1} \frac{|L_k(j) \cap \Phi_{k,m}(j')|}{N} \log \frac{N|L_k(j) \cap \Phi_{k,m}(j')|}{|L_k(j)||\Phi_{k,m}(j')|}$$
(8)

where $L_k(j)$ and $\Phi_{k,m}(j)$ denote the set of indices that are set to *j*.

Using standardized mean importance values

To assess the importance of a morphological tag *m* for predicting entity tag *k* across the corpus, we examine the m^{th} dimension of $\hat{\mu}_k$. We chose this approach instead of assigning higher importance to features which are used to explain more instances throughout the corpus as in the original LIME approach [6]. Our approach avoids falsely marking very common features as important. For instance, the morphological tag 'Case = Nom' which indicates the nominal case can be found in many words for all entity tags. If we were to assign high importance according to the frequency across the corpus, we would incorrectly declare this type of features as important. Using standardized mean importance values in $\hat{\mu}_k$ is better in this regard.

We rank the morphological tags (*m*) for each entity tag *k* using $\hat{\mu}_k(m)$. The ranked morphological tags for Finnish and Turkish can be seen in Tables 4 and 7, respectively. To conserve space, these tables show only the tags that appear in the top 10 (for Finnish) and top 20 (for Turkish). Rows in these tables are morphological tags (*m*) and columns are entity tags (*k*). Each cell gives the rank of the corresponding $\hat{\mu}_k(m)$. A high rank (one being the highest) indicates a positive relation, whereas a low rank indicates a negative relation with respect to the prediction of entity tag *k*.

Finnish. The five morphological tags with the highest and lowest ranks in a column exhibit a coherent picture. The highest ones are generally related to the entity tag, while the lowest ones are either unrelated or are in contradiction with the semantics of the entity tag. For example, for Finnish, the first seven morphological tags in column 'LOC' of <u>Table 4</u> include five case related tags which indicate the inessive 'Case = Ine', genitive 'Case = Gen', elative 'Case = Ela', illative 'Case = Ill', and adessive 'Case = Ade' cases. All of these cases are related to the locative semantics of the attached word. The column for 'TIM' also shows a similar relation. The essive case marker 'Case = Ess' which is related with temporal semantics is in the top three morphological markers of the Finnish 'TIM' entity. Additionally, we observe that the illative 'Case = Ill' and innessive 'Case = Ine' cases are among the most negative ones (87th and 89th) in the column of the 'DATE' entity tag. This is expected because these are known to be related to location expressions. This kind of observations can help in assessing the quality of a trained model.

In addition to this analysis, we evaluated the importance of the tags with another approach where we exploited the rule-based NER tagger which was used to validate the Finnish dataset [31, 32].

The Finnish dataset was created with manual annotations, which were subsequently validated with the rule-based FINER NER tagger to improve the quality [36]. FINER is a part of the finnish-tagtools toolkit which contains a morphological analyzer, a tokenizer, a POS tagger, and a NER tagger for Finnish [36]. The rules of FINER have been specified by linguists and tested on the dataset. As such, the labels produced by them may be considered as gold labels.

The FINER authors define a rule for each named entity tag that matches every instance of it. To tag a sentence, it is tokenized and the morphological tags of every word are determined using a Finnish morphological analyzer. These morphological tags are then disambiguated using a POS tagger. The output of these tools consists of the surface form, the lemma, the

Table 4. The ranks of $\hat{\mu}_k(\textbf{\textit{m}})$ for each entity tag in Finnish.

Morphological Tag	ORG	TIT	PER	TIM	LOC	DATE	PRO	MISC	EVENT	OUTSIDE	median	std. dev.
Number = Sing	89	1	89	89	89	88	89	2	3	89	89	42
Case = Nom	88	89	3	82	88	11	1	89	1	1	3	39
Voice = Act	3	83	5	80	79	6	12	83	84	85	12	30
VerbForm = Fin	6	79	9	61	8	12	8	78	12	86	8	26
Mood = Ind	8	81	70	52	9	14	9	81	16	88	9	27
Number = Plur	4	85	4	86	3	23	78	1	89	75	4	35
Case = Gen	87	87	88	79	2	7	88	13	87	2	87	37
Degree = Pos	2	88	85	2	87	1	82	84	6	3	82	41
Person = 3	20	84	7	54	17	33	76	66	28	83	20	19
Tense = Pres	10	9	16	68	10	13	14	76	14	87	14	32
Case = Par	17	86	87	85	6	86	2	85	7	14	7	28
Style = Coll	14	74	2	9	21	32	16	50	32	22	16	22
VerbForm = Part	23	65	57	76	39	3	33	73	8	36	33	27
Case = Ine	84	15	24	4	1	89	5	87	85	35	24	35
Case = Ill	33	14	77	75	5	87	3	82	31	34	31	29
PartForm = Past	25	69	60	77	74	5	29	65	10	33	29	26
Case = Ela	83	62	68	67	4	19	4	86	42	32	42	24
VerbForm = Inf	13	31	21	49	84	8	84	12	86	77	84	25
Voice = Pass	27	70	56	55	19	4	79	71	27	31	27	25
Person = 1	9	8	73	69	11	26	6	75	29	78	11	28
Case = Ade	86	37	69	66	7	30	11	80	82	4	69	26
Connegative = Yes	22	63	20	7	26	15	23	6	17	84	22	32
Person[psor] = 3	55	34	38	60	76	43	18	3	81	26	55	18
Case = All	54	75	81	65	12	36	13	79	2	23	13	22
Derivation = Minen	31	3	83	83	22	29	15	7	19	20	22	28
NumType = Card	16	68	30	88	82	21	87	77	5	6	30	32
Case = Ess	35	28	55	3	13	2	26	63	34	7	34	23
Case = Tra	53	12	17	51	70	28	43	9	38	8	43	16
Typo = Yes	28	76	64	5	83	24	40	64	13	9	40	29
Mood = Imp	34	23	8	8	25	17	75	16	23	5	25	6
Abbr = Yes	7	5	1	22	78	82	85	74	4	82	7	32
Foreign = Yes	5	11	86	27	23	69	17	5	11	81	17	30
Clitic = Kin	29	18	6	6	81	79	7	8	33	18	29	27
Case = Ins	15	17	79	64	69	9	20	59	24	79	24	27
Derivation = Lainen	41	2	78	71	16	71	22	70	18	62	22	26
NumType = Ord	11	6	75	59	33	84	81	4	9	64	33	32
Derivation = Inen	79	4	71	62	27	34	73	19	21	69	71	24
Derivation = Vs	48	7	44	74	48	75	47	68	69	46	48	25
UNKNOWN*	1	77	84	1	86	85	86	88	83	76	84	32
Tense = Past	12	80	76	21	15	45	10	72	78	12	15	26
PartForm = Pres	50	10	23	20	29	25	41	60	43	13	41	17
Mood = Cnd	77	67	19	23	36	53	39	20	26	10	36	21
InfForm = 2	18	38	35	10	85	10	80	11	15	80	35	27
Clitic = Han	80	49	10	16	20	60	54	48	58	59	54	15
Mood = Pot	39	13	32	32	67	58	27	10	56	40	39	17

The morphological tags that are in the first 10 for at least one entity tag are shown.

https://doi.org/10.1371/journal.pone.0244179.t004

Rule PropGeoLocInt						
Surface form	Field FSep—i.e. any string is allowed					
Lemma Field FSep—i.e. any string is allowed						
Morphological tags Field [{NUM = SG} Field {CASE=}[{INE} {ILL} {ELA}]] Field FSep						
Extra labels	Field [{PROP = GEO}] Field FSep					
Rule LocGeneral2						
Single word	PropGeoGen					
Right context	RC(WSep PropGeoLocInt)					
Rule Location						
Option 1	Ins(LocGeneral)					
Option 2	Ins(LocGeogr)					
Option 3	Ins(LocPolit)					
Option 4	Ins(LocStreet)					
Option 5	Ins(LocAstro)					
Option 6	Ins(LocPlace)					
Option 7	Ins(LocFictional)					
	Surface form Lemma Morphological tags Extra labels Rule LocGeneral2 Single word Right context Rule Location Option 1 Option 2 Option 3 Option 4 Option 5 Option 6					

Table 5. Three FINER rules are presented in the order of increasing generality.

The first one acts on single words. The second applies a rule on a single word and requires the right context to match another rule. The last one is the top rule for the 'Location' tag. Options 1, 2, 3, and 6 can also be seen in Fig 7 as they lie on paths that reach a morphological tag while other options do not lead to any.

https://doi.org/10.1371/journal.pone.0244179.t005

disambiguated morphological tags, and some extra labels such as proper name indicators. The rules for each named entity tag are matched using this output. The first successful match designates the named entity tag. Each rule is a regular expression or a combination of several other rules, using concatenation, union, or intersection operators in pmatch syntax [37]. For example, the rule named PropGeoLocInt in Table 5 matches a single word only if the word's morphological tag includes 'NUM = SG', one of the three case morphemes 'CASE = INE', 'CASE = ILL', 'CASE = ELA', and the proper noun label 'PROP = GEO' (e.g. Finnish word 'Kiinassa' which means 'in China' matches this rule). In rows 2 and 3 of the table, the simple rules called 'Field' and 'FSep' are used to match a string of any length and a tab character, respectively. In rows 4 and 5 of the table, we see a specific concatenation of these two rules and several string literals in curly brackets. These pieces make up the rule that matches the surface form, the lemma, the disambiguated morphological tags, and the extra labels. However, a successful match of this rule does not result in a named entity tag. Instead, it is used in more general rules as seen in the definition of LocGeneral2 in rows 7-8 of Table 5. It matches the rule PropGeoGen and the rule PropGeoLocInt in the right context. This hierarchical structure continues up to the top rule for the 'Location' named entity tag, namely the Location rule. The morphological tags used in FINER are different from the ones in our paper as it employs the Omorfi morphological analyzer. However, the mapping is straightforward except for a few cases such as 'VerbForm = Fin' and 'Mood = Ind' [38].

We form a graph to evaluate the overlap between the morphological tags output by our method and those specified in the FINER rules. The internal nodes in the graph correspond to the rule names and the leaf nodes to the morphological tags. We define an edge from rule A to rule B if and only if the definition of rule A contains a reference to rule B in the form of concatenation, union or intersection operators. We process this graph to produce a subgraph for each of the nodes that correspond to named entity tags. For this, we start from the node of a named entity tag and traverse the graph breadth-first for a maximum of four iterations.

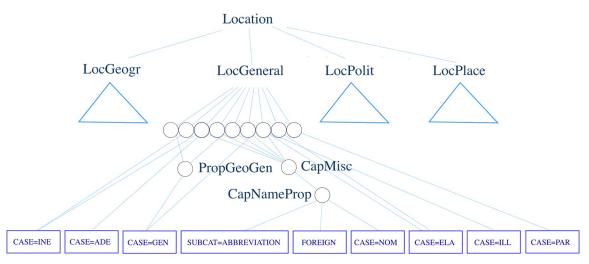


Fig 7. A subset of the graph that is formed based on the FiNER rules. It shows the nodes and the connections that lie between the 'Location' top rule and the morphological tags reachable using the rules. We only show the subgraph reachable from 'LocGeneral' in finer detail, while replacing the other subgraphs with triangles. Morphological tag nodes are represented with a rectangle. Circles represent the internal rules.

https://doi.org/10.1371/journal.pone.0244179.g007

Although the resulting subgraph is not strictly a tree, it is highly hierarchical. In Fig 7, we present a subgraph for 'Location' to demonstrate the hierarchical nature of the FiNER rules graph. In the figure, 'PropGeoGen' is referred to by two rules, which themselves are referred to by 'LocGeneral'. One of them is 'LocGeneral2' and the other is 'LocGeneralColloc1'. In a subgraph, we follow every possible path from the root node to the leaf nodes that are composed of the Omorfi equivalents of the morphological tags from Table 4. If there is at least one such path, we assume that the morphological tag is related to this named entity tag and thus may be used to evaluate the list of important tags produced by our method.

Table 6 shows the matching results between the proposed explanation method and the FiNER tagger for the five most-frequently occurring (more than 1000 occurrences) named entity tags in the dataset. We ignored the morphological tags that are not in the top 10 of the importance list of the proposed explanation method. This resulted in a set of 19 morphological tags which was used during the following evaluation. We quantify the rate of matching by counting the number of successful decisions by our method. When it is concurrently true that a morphological tag is predicted as important for a named entity tag and there is at least one path from the named entity to the morphological tag, we regard this as a true positive (TP). If it is predicted to be important by our method but no paths exist between the named entity tag and the morphological tag, it is counted as a false positive (FP). For example, all predictions for 'Location' are correct, i.e. all of our predicted morphological tags are reachable from the

Tuble of Results of the matching between the proposed explanation method and the TROPAR tagger for the first most frequency becarring named entry again										
	ТР	TN	FP	FN	Precision %	Recall %	F1-measure %			
Location	7	7	0	5	100.00	58.33	73.68			
Organization	4	8	1	6	80.00	40.00	53.33			
Person	4	8	3	4	57.14	50.00	53.33			
Product	2	7	4	6	33.33	25.00	28.57			
Time	1	9	7	2	12.50	33.33	18.18			
Total	18	49	22	25	45.00	41.86	43.37			

	Table 6. Results of the matching between the propo	osed explanation method and the FINER tagger for the five most-frequently occurring nam	ned entity tags.
--	--	---	------------------

https://doi.org/10.1371/journal.pone.0244179.t006

named entity tag. However, five morphological tags that are predicted as unimportant to 'Location' have paths originating from the 'Location' named entity tag. These are regarded as false negative (FN) predictions. Other seven predictions are counted as true negatives (TN).

In Table 6, we see a mostly assuring picture. The precision rates of 'Location' and 'Organization' are quite high while that of the 'Person' type is lower. This is due to the fact that two of the three false positives in 'Person' ('Style = Coll' and 'Person = 3') are absent in the FINER rules. The first one is a tag specific to this dataset and the second one does not exist in FINER rules although it is a tag found in our corpus. The false positive in 'Organization' is also the 'Person = 3' tag. The worst recall rate occurs with our predictions for the 'Product' named entity tag. The recall ratio indicates that we miss about 75% of the morphological features which are important according to the FINER rules. Some of the missed ones are among the most common morphological tags such as 'Case = Gen' and 'Number = Plur', which are used in many basic rules such as 'PropGeoGen'. These basic rules appear in many paths that start from any named entity tag. This inevitably results in many paths that end at these morphological tags for each named entity tag, thus lowering the recall rate for all. The same observation is valid for the other four named entity tags also in the sense that these common tags are included within their false negatives.

Turkish. An inspection of the 'ORG', 'LOC', and 'PER' entity tag columns in <u>Table 7</u> for Turkish reveals that the tag that indicates proper nouns ('Prop') is the dominant one. This shows that the model relies on the morphological analyzer's performance to mark proper nouns correctly. However, the case of 'P3sg' is more interesting. This morpheme is commonly found in noun clauses which are organization or location names. On the other hand, it is never attached to person names. The case of 'P3pl' is similar. This is reflected in our results; these morphological tags are not positively related with the 'PER' entity tag as seen in the table. The case of 'Almost' is interesting as it is a rare morpheme and is almost never attached to the correct morphological analysis. These properties should have made it an unimportant tag. On the contrary, it is regarded as an important tag for 'ORG' and 'LOC' named entity tags by our method. One possible explanation is that when 'Almost' is removed from the feature sets to create perturbed sentences, the morphological analyses that contained 'Almost' before perturbation is regarded more probable by the tagger, which in turn decreases the probability of the prediction. This causes the morpheme 'Almost' to be considered as an important morphological tag with explanatory value.

Importance distributions of morphological tags

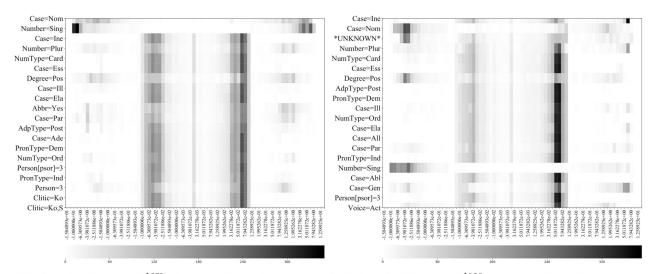
The histograms of importance values for various combinations of entity types and morphological tags are shown in Fig 8 using the Finnish NER corpus. Each row in Fig 8a is a heatmap that represents a histogram of values in $\hat{\mathbb{E}}^{PER}(m)$, which is a vector that consists of all importance values of the morphological tag *m* explaining a 'PER' entity tag prediction in a region. Bin edge positions are determined by $-10^{i/10}$ and $10^{i/10}$ for the negative and positive sides, respectively, where $i \in \{-25, \ldots, 13\}$. The frequency corresponding to each bin is coded with color tones from white to black. The morphological tags are ordered in descending order from top to bottom by their mutual information gain $MI_{PER,m}$. However only the first 20 morphological tags are shown here due to space constraints. Fig 8b is formed likewise. There is often a clustering between -0.050 and 0.063 when all morphological tags are considered. This clustering vanishes when only the first 20 morphological tags are considered. We argue that this is correlated with high mutual information gain values corresponding to higher ranked morphological tags.

Morphological Tag	ORG	LOC	PER	median	std. dev.
Noun	176	181	2	89	0
A3sg	2	180	178	90	0
Verb	8	147	173	90	0
Adj	3	170	176	89	0
P3sg	4	2	169	86	0
Pos^DB	17	160	171	94	0
Punc	20	5	7	13	0
Pos	13	16	4	8	0
Prop	1	1	1	1	0
Acc	12	169	174	93	0
Nom^DB	9	166	170	89	0
Loc	19	177	161	90	0
Adverb	46	14	19	32	0
Conj	28	6	18	23	0
Num	21	13	9	15	0
Pass	59	19	17	38	0
P3pl	14	12	70	42	0
Adj^DB	15	172	156	85	0
Past	62	153	14	38	0
Card	36	18	16	26	0
Imp	16	7	6	11	0
A2sg	18	8	5	11	0
Ness	11	150	147	79	0
Aor^DB	32	17	164	98	0
Agt	22	9	172	97	0
With	27	158	10	18	0
P1sg	24	30	8	16	0
Almost	6	4	139	72	0
A2pl	41	28	11	26	0
Opt	51	29	13	32	0
Noun^DB	5	3	138	71	0
Equ	37	15	15	26	0
Ord	26	11	12	19	0
UNKNOWN*	10	165	3	6	0
Pron	56	55	20	38	0
Interj	173	20	32	102	0

The morphological tags that are in the first 20 for at least one entity tag are shown.

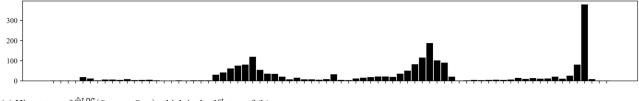
https://doi.org/10.1371/journal.pone.0244179.t007

Fig 8c and 8d show that the explanation values for the morphological tags 'Case = Ine' and 'Case = Nom' are distributed in a different way by plotting the histograms of $\hat{\mathbb{E}}^{\text{LOC}}(m)$ where *m* is the corresponding dimension. These figures have the same *x* axis as in Fig 8a and 8b. We should note that the *x* axis is in log-space so that the clusters near the center are very close to zero, whereas the concentration around 7.94 indicates that a significant portion of the importance values are high.




(a) Each row is a histogram of $\hat{\mathbb{E}}^{\text{PER}}(m)$ corresponding to the morphological tag *m* in the *y* axis.

(b) Each row is a histogram of $\hat{\mathbb{E}}^{LOC}(m)$ corresponding to the morphological tag *m* in the *y* axis.



⁽c) Histogram of $\hat{\mathbb{E}}^{LOC}(\texttt{Case} = \texttt{Ine})$ which is the 1st row of (b).



(d) Histogram of $\hat{\mathbb{E}}^{LOC}(\texttt{Case} = \texttt{Nom})$ which is the 2nd row of (b).

Fig 8. The histograms of importance values for various entity tag and morphological tag combinations. Darker colors indicate higher frequencies. Calculated over the training corpus in Finnish. All histograms in the figures share the same bin edges. Edge positions are calculated by $-10^{i/10}$ and $10^{i/10}$ for the negative and positive sides, respectively, where $i \in \{-25, ..., 13\}$. (a) Each row is a heatmap that represents a histogram of $\hat{\mathbb{E}}^{\text{PER}}(m)$ corresponding to the morphological tag m. (b) Each row is a heatmap that represents a histogram of $\hat{\mathbb{E}}^{\text{LOC}}(m)$ corresponding to the morphological tag m. (b) Each row is a heatmap that represents a histogram of $\hat{\mathbb{E}}^{\text{LOC}}(m)$ corresponding to the morphological tag m. (c) The histogram of $\hat{\mathbb{E}}^{\text{LOC}}(\text{Case} = \text{Ine})$ which is the 1st row of (b). (d) The histogram of $\hat{\mathbb{E}}^{\text{LOC}}(\text{Case} = \text{Nom})$ which is the 2nd row of (b).

https://doi.org/10.1371/journal.pone.0244179.g008

Importance of morphological tags across the entity tags

To determine the morphological tags that are important across entity tags, we count the number of times the rank of $\hat{\mu}_k(m)$ is in the top or bottom 10 ranks. The morphological tags are sorted by the sum of these frequencies for the features that are ranked at the top and bottom of the list. The first 10 morphological tags with the highest sum for Finnish are shown in Table 8 which are the most frequently encountered tags for most languages. They signify singular or plural, active or passive, and mark the word as nominal, genitive, or inessive cases.

Morphological Tag	Тор	Bottom	Top+Bottom
Number = Sing	3	7	10
Degree = Pos	5	5	10
Case = Nom	4	5	9
Case = Gen	3	5	8
Case = Par	3	5	8
UNKNOWN*	2	6	8
Number = Plur	4	3	7
Voice = Act	3	4	7
Abbr = Yes	4	3	7
Case = Ine	3	4	7

Table 8. The frequency of ranks that are in the first ten of an entity tag for each morphological tag in Finnish.

https://doi.org/10.1371/journal.pone.0244179.t008

Quantitative validation using mutual information

In order to validate the explanations created by the proposed explanation model, we employ $\hat{\mu}_k$ (Eq.6d) and $MI_{k,m}$ (Eq.8). We denote the 10 morphological tags (*m*) with the highest $\hat{\mu}_k(m)$ values as \mathbb{I}_k . Independently, we calculate the mutual information gain $MI_{k,m}$ between the probability of each morphological tag *m* being in region r_{ij} and the probability of entity tag *k* being the label of region r_{ij} . We call the first 10 morphological tags with the highest mutual information score as \mathbb{J}_k .

 \mathbb{I}_k represents the proposed method's list of globally important morphological tags, whereas \mathbb{J}_k is a list created by information gain independent of any particular model. The degree of agreement between these lists gives a quantifiable metric to evaluate different explanation methods. We proceed to take the intersection of \mathbb{I}_k and \mathbb{J}_k for each entity tag *k* and report the common morphological tags in Table 9 for Finnish and Turkish. The number of morphological tags that are both in \mathbb{I}_k and \mathbb{J}_k hints that the proposed explanation method can correctly predict the morphological tags with high information gain.

Effect of the absence of a morphological tag

After the rankings of the morphological tags using the average importance values $\hat{\mu}_k(m)$ are obtained for each morphological tag *m* and entity tag *k* (Tables 4 and 7), we considered ways of using this knowledge to obtain an improved version of our model. One idea was to modify the architecture of the NER tagger so that it pays more attention to the higher ranked tags compared to the other tags. For example, an extra dimension in the morphological tag embedding to represent the rank of the corresponding morphological tag can be exploited by the neural network. However, as the results of the explanation method are relevant only in the context of the specific model that is being inspected, this would result in a new model related to the original model. If the original model was successful in exploiting the morphological tags due to the training regime or the inefficiency of the architecture, our method would falsely indicate other morphological tags instead of the important tags. This approach would yield a model with less performance. So, training a model which exploits the higher ranked morphological tags reported in our study might not result in an improved performance.

Instead, we decided to test the hypothesis that higher ranked morphological tags can improve the performance for NER by following a corpus-based approach. For the 'Location'

Finnish		
Entity tag	Morphological tags	Agreement rate
ORG	'Case = Gen', 'Number = Plur', 'Number = Sing', 'Case = Nom', 'Degree = Pos', '*UNKNOWN*'	0.6
TIT	'Case = Gen', 'Case = Par', 'Number = Sing', 'Case = Nom'	0.4
PER	'Number = Plur', 'Number = Sing', 'Case = Nom', 'Abbr = Yes', 'Degree = Pos'	0.5
TIM	'Number = Sing', 'Case = Ess', 'Degree = Pos', 'Case = Par', 'PronType = Dem', '* UNKNOWN*'	0.6
LOC	'Number = Plur', 'Case = Nom', 'Degree = Pos', 'Case = Ill', 'Case = Ine', '*UNKNOWN*'	0.6
DATE	'Case = Ess', 'Case = Ine', 'Degree = Pos', '*UNKNOWN*'	0.4
PRO	'Case = Par', 'Case = Nom', 'Case = Ela', 'NumType = Card'	0.4
MISC	'Number = Plur', 'Number = Sing', 'Case = Ela', 'Person[psor] = 3', 'Degree = Pos', 'Case = Par', '*UNKNOWN*'	0.7
EVENT	'Case = Ine', 'Number = Plur', 'Voice = Act'	0.3
OUTSIDE	'Case = Ade', 'Number = Sing', 'Case = Nom', 'Degree = Pos'	0.4
Turkish		
Entity tag	Morphological tags	Agreement rate
ORG	'Adj', 'P3sg', 'Prop', 'A3pl', 'Nom'	0.5
LOC	'Loc', 'Dat', 'P3sg', 'Prop', 'Nom', 'Gen'	0.6
PER	'Adj', 'Gen', 'Dat', 'Nom'	0.4

Table 9. Common Finnish and Turkish morphological tags that are both in \mathbb{I}_k and $\mathbb{J}_k.$

https://doi.org/10.1371/journal.pone.0244179.t009

named entity tag in Finnish, we chose the top two ranked morphological tags ('related tags') and eight other randomly selected morphological tags which are not among the first 10 or last 10 ranks ('unrelated tags'). For each of these 10 tags, we created a modified version of the dataset so that no morphological analysis contains the corresponding tag. We then trained and evaluated each of the 10 models separately in two independent runs. We calculated the averages of the F-measure, precision, and recall metrics for the 'Location' named entity tag using these two runs. Table 10 compares the performance of the 'related tags' ('Case = Ine' and 'Case = Gen') and the 'unrelated tags' in terms of the differences in these metrics. For each combination of two 'related' and 'unrelated' tags, we subtract the success rate of the model in which a related tag is removed from the success rate of the resulting eight difference values are shown in the respective columns. A positive difference in the average column indicates that the removal of the unrelated tags decreases the performance of the model less than the removal of the related tag, while a negative difference indicates the opposite.

		Unrelated tags			
Related tag	Metric	Average % Difference	Min % Difference	Max % Difference	
Case = Ine	Precision	0.31	-1.83	2.86	
	Recall	-2.73	-5.44	-0.39	
	F-measure	-1.31	-3.07	-0.21	
Case = Gen	Precision	-2.34	-4.48	0.21	
	Recall	0.14	-2.57	2.48	
	F-measure	-1.07	-2.83	0.03	

Table 10. Comparison between each 'related tag' and 'unrelated tag' sets using F-measure and Recall metrics.

https://doi.org/10.1371/journal.pone.0244179.t010

The results shown in Table 10 are contrary to our expectations. Our hypothesis that the related tags contain a stronger signal for the named entity tag and their absence would decrease the model performance is not verified. This is verified only for the precision metric of the 'Case = Ine' tag and the recall metric of the 'Case = Gen' tag. An observation might explain the failure to reject the null hypothesis. An inspection of the morphological analyses reveals that 'unrelated tags' occur less frequently than 'related tags'. We know that there are some co-occurring morphological tags for each tag and the removal of a tag might be compensated by the co-occurring tags. However, this mechanism might not work for 'unrelated tags' as they have relatively fewer co-occurring morphological tags. This might in turn result in a higher loss of performance when an 'unrelated tag' is removed.

Conclusions and future directions

In this work, we introduced an explanation method which can be employed for any sequencebased NLP task. We introduce the terminology and a procedure which can be adopted to any model that implements a sequence-based NLP task and can transform the model's predictions to be explained with the proposed explanation method. The case study using a joint NER and MD tagger shows that the proposed method can be employed to provide explanations for single input samples to assess the contribution of features to the prediction. Furthermore, it is shown that an analysis of these explanations across the corpus can be helpful in assessing the plausibility of a given trained model.

While forming explanations, we treat each feature in a given region as independent from each other. However, the features may be related to each other in many ways. Firstly, some morphological tags in a single morphological analysis of a given word are dependent on each other. For instance, the presence of one tag may strongly signal the presence of another tag or the order of appearance in the morpheme sequence may be important. Secondly, this dependence may be observed between features inside and outside the region. For example, named entities are usually related to the features of the words to the left or to the right of the context, such as the morphological tags and the characters of the surface forms. In future work, we aim to consider such relationsby extending our model to permit perturbation across multiple regions of variable sizes. The dependency between features can be explored better if our method allows perturbing one or more features either from the region on the left, the region on the right or the region of the named entity itself.

Author Contributions

Conceptualization: Onur Güngör. Data curation: Onur Güngör. Investigation: Onur Güngör. Methodology: Onur Güngör. Resources: Onur Güngör. Software: Onur Güngör. Validation: Onur Güngör.

Visualization: Onur Güngör.

Writing - original draft: Onur Güngör.

Writing - review & editing: Onur Güngör, Tunga Güngör, Suzan Uskudarli.

References

- Datta A, Sen S, Zick Y. Algorithmic transparency via quantitative input influence: Theory and experiments with learning systems. In: 2016 IEEE Symposium on Security and Privacy (SP). IEEE; 2016. p. 598–617.
- Bach S, Binder A, Montavon G, Klauschen F, Müller KR, Samek W. On pixel-wise explanations for nonlinear classifier decisions by layer-wise relevance propagation. PLOS ONE. 2015; 10(7):e0130140. https://doi.org/10.1371/journal.pone.0130140
- 3. Shrikumar A, Greenside P, Shcherbina A, Kundaje A. Not just a black box: Learning important features through propagating activation differences. arXiv preprint arXiv:160501713. 2016;.
- Štrumbelj E, Kononenko I. Explaining prediction models and individual predictions with feature contributions. Knowledge and Information Systems. 2014; 41(3):647–665. <u>https://doi.org/10.1007/s10115-013-0679-x</u>
- Selvaraju RR, Cogswell M, Das A, Vedantam R, Parikh D, Batra D. Grad-cam: Visual explanations from deep networks via gradient-based localization. In: Proceedings of the IEEE International Conference on Computer Vision; 2017. p. 618–626.
- Ribeiro MT, Singh S, Guestrin C. Why should I trust you?: Explaining the predictions of any classifier. In: Proceedings of the 22nd ACM SIGKDD International Conference on Knowledge Discovery and Data Mining. ACM; 2016. p. 1135–1144.
- Güngör O, Üsküdarlı S, Güngör T. Improving Named Entity Recognition by Jointly Learning to Disambiguate Morphological Tags. In: Proceedings of the 27th International Conference on Computational Linguistics. Santa Fe, New Mexico, USA: Association for Computational Linguistics; 2018. p. 2082– 2092. Available from: https://www.aclweb.org/anthology/C18-1177.
- Güngör O, Güngör T, Üsküdarlı S. The effect of morphology in named entity recognition with sequence tagging. Natural Language Engineering. 2019; 25(1):147–169. <u>https://doi.org/10.1017/</u> S1351324918000281
- Güngör O. Code for conducting the experiments; 2019. https://github.com/onurgu/joint-ner-and-mdtagger/tree/xnlp.
- Lundberg SM, Lee SI. A unified approach to interpreting model predictions. In: Advances in Neural Information Processing Systems; 2017. p. 4765–4774.
- Ramshaw LA, Marcus MP. Text Chunking using Transformation-Based Learning. CoRR. 1995;cmp-lg/ 9505040.
- Oflazer K. Two-level Description of Turkish Morphology. In: Proceedings of the Sixth Conference on European Chapter of the Association for Computational Linguistics. EACL'93. Stroudsburg, PA, USA: Association for Computational Linguistics; 1993. p. 472–472. Available from: <u>https://doi.org/10.3115/</u> 976744.976810.
- Nivre J, Abrams M, Agić Ž, Ahrenberg L, Aleksandravičiūtė G, Antonsen L, et al. Universal Dependencies 2.4; 2019. Available from: http://hdl.handle.net/11234/1-2988.
- Guidotti R, Monreale A, Ruggieri S, Turini F, Giannotti F, Pedreschi D. A survey of methods for explaining black box models. ACM Computing Surveys (CSUR). 2018; 51(5):93.
- Guidotti R, Monreale A, Ruggieri S, Pedreschi D, Turini F, Giannotti F. Local rule-based explanations of black box decision systems. arXiv preprint arXiv:180510820. 2018;.
- Shrikumar A, Greenside P, Kundaje A. Learning important features through propagating activation differences. In: Proceedings of the 34th International Conference on Machine Learning-Volume 70; 2017. p. 3145–3153.
- Lipovetsky S, Conklin M. Analysis of regression in game theory approach. Applied Stochastic Models in Business and Industry. 2001; 17(4):319–330. https://doi.org/10.1002/asmb.446
- Villarroya SH. Interpretability in sequence tagging models for Named Entity Recognition. University of Amsterdam; 2018.
- Poerner N, Schütze H, Roth B. Evaluating neural network explanation methods using hybrid documents and morphological prediction. In: 56th Annual Meeting of the Association for Computational Linguistics (ACL); 2018. p. 340–350.
- Adi Y, Kermany E, Belinkov Y, Lavi O, Goldberg Y. Fine-grained analysis of sentence embeddings using auxiliary prediction tasks. arXiv preprint arXiv:160804207. 2016;.
- 21. Alishahi A, Barking M, Chrupała G. Encoding of phonology in a recurrent neural model of grounded speech. CoNLL 2017. 2017; p. 368.
- Conneau A, Kruszewski G, Lample G, Barrault L, Baroni M. What you can cram into a single \ &!#* vector: Probing sentence embeddings for linguistic properties. In: ACL 2018-56th Annual Meeting of the

Association for Computational Linguistics. vol. 1. Association for Computational Linguistics; 2018. p. 2126–2136.

- **23.** Hupkes D, Veldhoen S, Zuidema W. Visualisation and diagnostic classifiers reveal how recurrent and recursive neural networks process hierarchical structure. Journal of Artificial Intelligence Research. 2018; 61:907–926. https://doi.org/10.1613/jair.1.11196
- 24. Li J, Monroe W, Jurafsky D. Understanding neural networks through representation erasure. arXiv preprint arXiv:161208220. 2016;.
- Jacovi A, Shalom OS, Goldberg Y. Understanding Convolutional Neural Networks for Text Classification. In: Proceedings of the 2018 EMNLP Workshop BlackboxNLP: Analyzing and Interpreting Neural Networks for NLP; 2018. p. 56–65.
- Poerner N, Roth B, Schütze H. Interpretable Textual Neuron Representations for NLP. In: Proceedings of the 2018 EMNLP Workshop BlackboxNLP: Analyzing and Interpreting Neural Networks for NLP; 2018. p. 325–327.
- Burns K, Nematzadeh A, Grant E, Gopnik A, Griffiths T. Exploiting attention to reveal shortcomings in memory models. In: Proceedings of the 2018 EMNLP Workshop BlackboxNLP: Analyzing and Interpreting Neural Networks for NLP; 2018. p. 378–380.
- 28. Sommerauer P, Fokkens A. Firearms and tigers are dangerous, kitchen knives and zebras are not: testing whether word embeddings can tell. In: Proceedings of the 2018 EMNLP Workshop BlackboxNLP: Analyzing and Interpreting Neural Networks for NLP; 2018. p. 276–286.
- Yin P, Zhou C, He J, Neubig G. StructVAE: Tree-structured Latent Variable Models for Semi-supervised Semantic Parsing. In: Proceedings of the 56th Annual Meeting of the Association for Computational Linguistics (Volume 1: Long Papers); 2018. p. 754–765.
- Stahlberg F, Saunders D, Byrne B. An Operation Sequence Model for Explainable Neural Machine Translation. In: Proceedings of the 2018 EMNLP Workshop BlackboxNLP: Analyzing and Interpreting Neural Networks for NLP; 2018. p. 175–186.
- Ruokolainen T, Kauppinen P, Silfverberg M, Lindén K. A Finnish news corpus for named entity recognition. Language Resources and Evaluation. 2019; p. 1–26.
- 32. University of Helsinki. Finnish News Corpus for Named Entity Recognition; 2019. http://urn.fi/urn.nbn:fi: lb-2019050201.
- Güngör O. Branch of "UDPipe: Trainable pipeline for tokenizing, tagging, lemmatizing and parsing Universal Treebanks and other CoNLL-U files"; 2018. https://github.com/onurgu/udpipe.
- Straka M, Hajic J, Straková J. UDPipe: Trainable Pipeline for Processing CoNLL-U Files Performing Tokenization, Morphological Analysis, POS Tagging and Parsing. In: Proceedings of the 10th International Conference on Language Resources and Evaluation (LREC 2016); 2016. p. 4290–4297.
- **35.** Alishahi A, Chrupala G, Linzen T. Analyzing and Interpreting Neural Networks for NLP: A Report on the First BlackboxNLP Workshop. Natural Language Engineering. 2019;.
- 36. University of Helsinki. Finnish Tag Tools; 2019. http://urn.fi/urn.nbn:fi:lb-201811141.
- Karttunen L. Pattern Matching with FST—A Tutorial; 2010. https://web.stanford.edu/~laurik/ publications/pmatch.pdf.
- Pyysalo S, Kanerva J, Missilä A, Laippala V, Ginter F. Universal dependencies for finnish. In: Proceedings of the 20th Nordic Conference of Computational Linguistics (Nodalida 2015); 2015. p. 163–172.